

Wood fuel:

24" Stainless steel flue with 8" interior; rain cap and anchor plate comes standard.

Crate ships 62"W x 70"D x 49"H; Oven and stand weight: 2031 lbs..

WARNING:

READ ALL INSTRUCTIONS IN INSTALLATION MANUAL BEFORE INSTALLING AND USING APPLIANCE. FAILURE TO FOLLOW INSTRUCTIONS MAY RESULT IN PROPERTY DAMAGE, BODILY INJURY OR EVEN DEATH.



	Decorative Facade Allowances	Depth	Width			
	Brick Arch	Usually 5"	N/A			
US	Brick Landing	Usually 8"	Preference			
	Stucco	Approx 1"	N/A			
	Tile	Approx 1"	Approx 2"			
	Stone/Brick Veneer	Approx 1"	N/A			
	Brick or Masonary non veneer	Check Material Spec	N/A			
	UL737, UL2162, NSF-4, CAN/CGA-1.8, ANSI-Z83.11,					
	ANSI-Z21.58, CSA 1.6-2007 Listed					
JS	For more information: www.fornobravo.com					

Installation guide: www.fornobravo.com/PDF/residential_install.pdf

Made in the U.S.A. Residential Wood Fired Pizza Over

Premio2G 100W

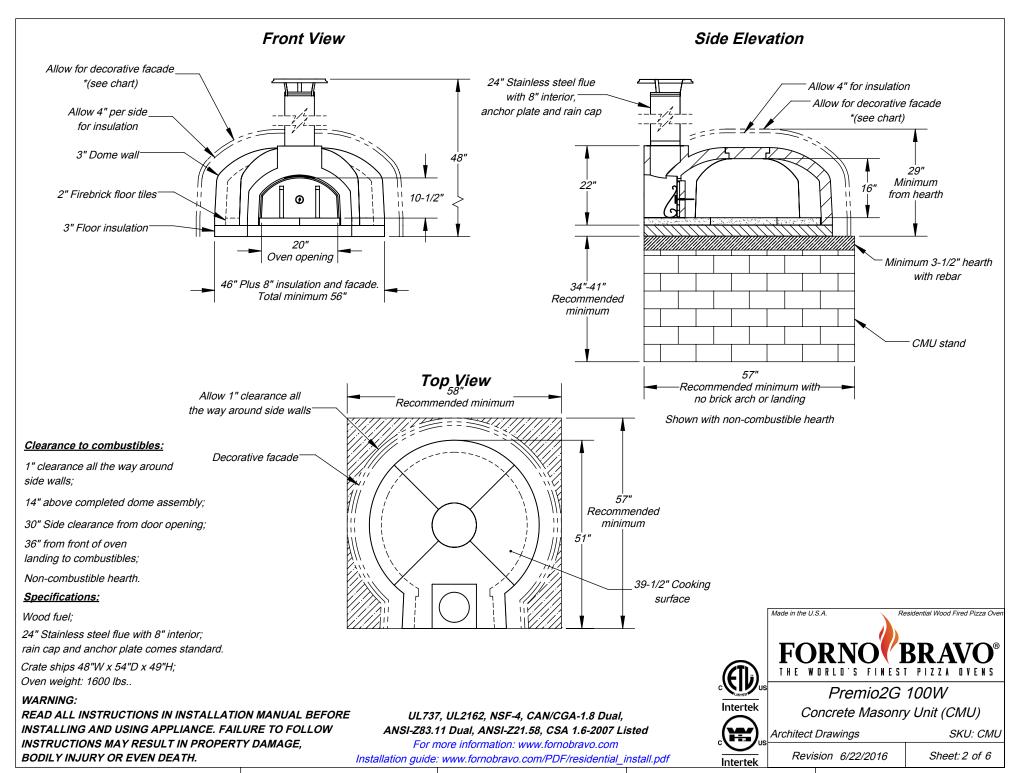
Wood Fired Pizza Oven w/ Stand

Architect Drawings

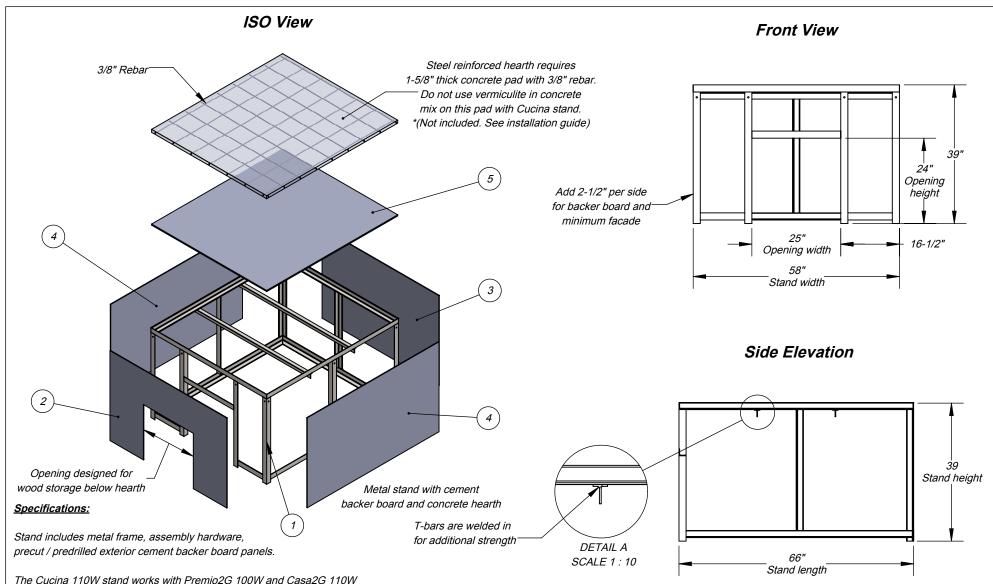
SKU: FP2G100-SS-W

Revision 6/22/2016 Sheet: 1 of 6

Intertek 5



5 4 3



ovens.

5

WARNING:

READ ALL INSTRUCTIONS ON INSTALLATION MANUAL BEFORE INSTALLING AND USING APPLIANCE. FAILURE TO FOLLOW INSTRUCTIONS MAY RESULT IN PROPERTY DAMAGE, BODILY INJURY OR EVEN DEATH.

For more information: www.fornobravo.com
Installation guide: www.fornobravo.com/PDF/residential_install.pdf

	ITEM#	PART NAME	DESCRIPTION	QTY	Made in the U.S.A.
	1	Cucina2G 110W	Metal frame substructer	1	
	2	Front Panel	1/4" Pre-cut Backer Board	1	FOR
	3	Back Panel	1/4" Pre-cut Backer Board	1	
	4	Side Panel	1/4" Pre-cut Backer Board	2	THE WOR
c CIV us	5	Top Panel	1/2" Pre-cut Backer Board	1	
Intertek	6	Hex Bolt, 3/8" x 1"	*Not displayed	10	
intertek	7	Hex Nut, 3/8"	*Not displayed	10	Woo
	8	Self Tapping Screw	*Not displayed	55	Architect Dra
c		*Concrete Hearth	* See installation guide		
Intertek		*Rebar	* See installation guide		Revision

FORNO BRAVO
THE WORLD'S FINEST PIZZA OVENS

Cucina 110W

Wood Fired Pizza Oven Stand

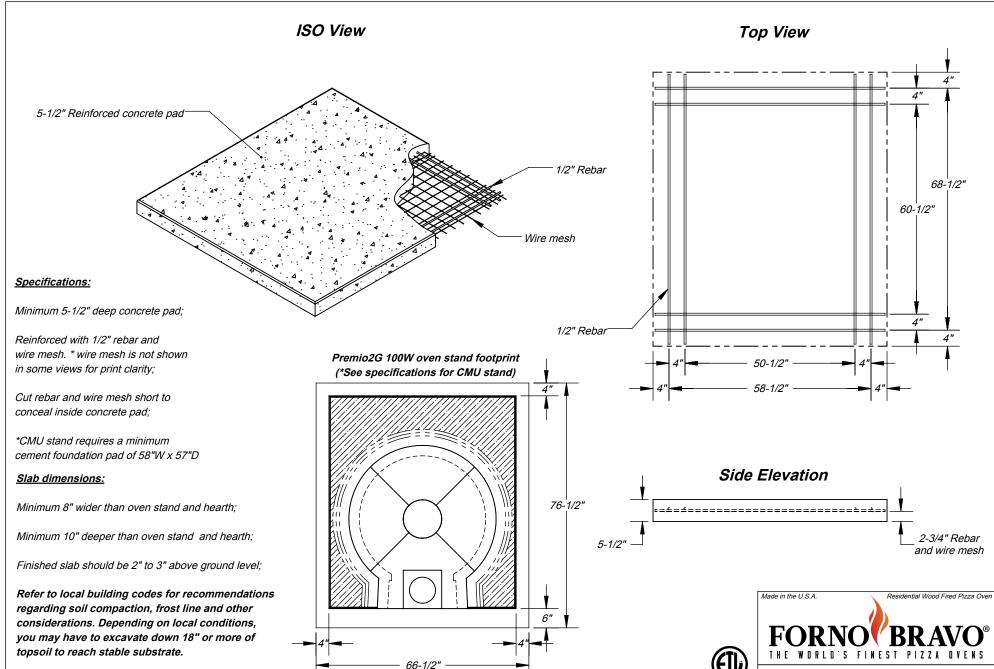
Architect Drawings SKU: ICS110W

Revision 6/22/2016 Sheet: 3 of 6

Residential Wood Fired Pizza Over

4 3 2

^{*} Hearth materials not included. See installation guide.



WARNING:

READ ALL INSTRUCTIONS IN INSTALLATION MANUAL BEFORE INSTALLING AND USING APPLIANCE. FAILURE TO FOLLOW INSTRUCTIONS MAY RESULT IN PROPERTY DAMAGE, BODILY INJURY OR EVEN DEATH.

For more information: www.fornobravo.com Installation guide: www.fornobravo.com/PDF/residential_install.pdf Intertek

Premio2G 100W
Wood Fired Pizza Oven Pad
Architect Drawings

Arcnitect Drawings

Revision 6/22/2016 Sheet: 4 of 6

5 4 3

Front View

Premio2G 100W Pizza Oven Kit includes:

- · Commercial grade refractory oven dome with integral vent
- · 3" ceramic fiber insulation board
- · 4" ceramic fiber insulation blanket (multiple 1" thick blankets)
- · NSF-4 rated fireclay cooking surface
- · High temp refractory mortar to seal dome joints
- · Single wall stove pipe, anchor plate, 24" pipe and cap
- · Double wall insulated steel door
- · Door thermometer

Sold separately:

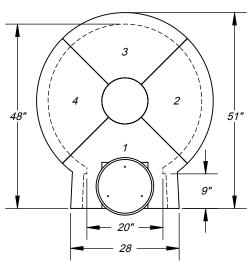
- · UL certified spark arrestor
- · Decorative brick arch
- · Double wall insulated steel door to retain heat longer
- · Cucina stand with steel frame and hardie-backer board pre-cut
- · Stove pipe extension
- · Upgrade to double wall chimney for indoor installations / covered patios
- · Pizza Oven Tools, infrared thermometer, gloves and other items

To be provided by customer / contractor:

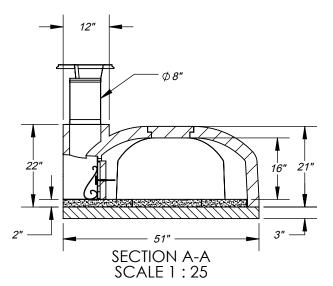
- · Concrete support pad with rebar (or equivalent structure)
- · Concrete masonry stand (CMU) or equivalent non-combustible structure
- · Decorative facade materials (stucco, brick, tile, steel, etc.)

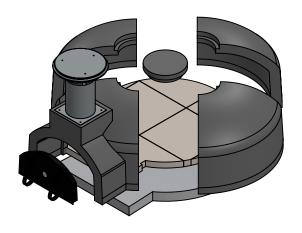
R30" R6" 100° 10-1/2" 17" 28" 446"

Top View



Side Elevation





Made in the U.S.A.

Certifications:

Tested and compliant with:

UL737, UL2162, NSF-4, CAN/CGA-1.8 Dual, ANSI-Z83.11 Dual, ANSI-Z21.58-CSA 1.6-2007 For more information about our certifications, click here: www.fornobravo.com/ul-certified

WARNING:

READ ALL INSTRUCTIONS IN INSTALLATION MANUAL BEFORE INSTALLING AND USING APPLIANCE. FAILURE TO FOLLOW INSTRUCTIONS MAY RESULT IN PROPERTY DAMAGE, BODILY INJURY OR EVEN DEATH

Installation manual can be found by clicking on this link: www.fornobravo.com/PDF/residential_install.pdf

Forno Bravo 251 W. Market St. Salinas, CA 93901 (800) 407-5119



Intertek

Premio2G 100W

Wood Fired Pizza Oven

Architect Drawings

Revision 6/22/2016

Sheet: 5 of 6

Residential Wood Fired Pizza Over

5 4 3

ISO View

When ordering replacement tiles, reference tile number, pizza oven model and date of purchase.

Ø 39-1/2" Ø 40" Interior Floor dome dimension Pizza oven floor designed to allow approximately 1/2" gap between cooking surface and interior dome for thermal expansion and contraction during operation. Do not fill inside wall with mortar or similar bonding agent. If preferredthe space can be filled with sand. Gaps between the wall and front landing can be filled with mortar or equivalent bonding agent. 21-3/4" Landing 22-1/4" Interior wall dimension

Top View

Side Elevation 47-3/4" 1/4" 2"

1/4" mortar, sairset, or #60 mesh sand to level pizza oven floor.

Specifications:

Pizza oven floor is NSF-4 rated with 2" thick surface.

5

Use 1/4" mortar, sairset, or #60 mesh sand to level the pizza oven floor.

No more than 3/8" filler around landing or door may not fit.

WARNING:

READ ALL INSTRUCTIONS IN INSTALLATION MANUAL BEFORE INSTALLING AND USING APPLIANCE. FAILURE TO FOLLOW INSTRUCTIONS MAY RESULT IN PROPERTY DAMAGE, BODILY INJURY OR EVEN DEATH.

For more information: www.fornobravo.com Installation guide: www.fornobravo.com/PDF/residential_install.pdf



Intertek

Intertek

Pizza Oven Floor Tile Layout

Architect Drawings

Revision 6/22/2016

Sheet: 6 of 6

4 3 2